### Stressing Out: Bitcoin "Stress Testing"

Khaled Baqer, Danny Yuxing Huang, Damon McCoy and Nick Weaver (given by Ross Anderson)

# Overview

- Spam attack on Bitcoin (July 2015)
- Importance: block size debate! At present you can bring down Bitcoin for \$50k
- Goal here: highlight spam motifs, investigate impact, analyse security economics (fee income increase, cost of spam campaign)
- Used a clustering method to group transactions and find patterns

## Bitcoin spam

- Fan-in: Transactions that absorb a lot of inputs reduce the unspent transaction output (UTXO) set but still occupy substantial space in the blocks
- Fan-out: Transactions that split a few inputs into many outputs occupy space in blocks and also increase the UTXO set (Mempool impact)
- Dust output: "Dust" outputs convey a trivial amount of value but occupy the same amount of resources in the Bitcoin network

# Spam campaign (July 2015)

- Someone said, 'stress testing Bitcoin network'
- Motivation (?): show Bitcoin is vulnerable to DoS, and get support to raise the block size
- DoS: send transactions with higher fees to deplete space in blocks
- Spam also uses many similar transactions to have a significant impact on the network
- But what does spam look like?

## k-means Clustering

<b>Lable 2.</b> Hansaction leatures	Table	2.	Transaction	features
-------------------------------------	-------	----	-------------	----------

Feature	Notation	Description
Inputs	Ι	Number of inputs
Outputs	0	Number of outputs
Ratio	R	$I \div O$
Priority	P	Value-weighted measurement
Size	S	Size (bytes)
Size and Ratio	S  imes R	Emphasize fan-in and fan-out
Fees	F	Value of unclaimed outputs
Coin days destroyed	CDD	Coin age and spending velocity
Value	V	Total output value
Fees to values ratio	$F \div V$	Emphasize fee differences

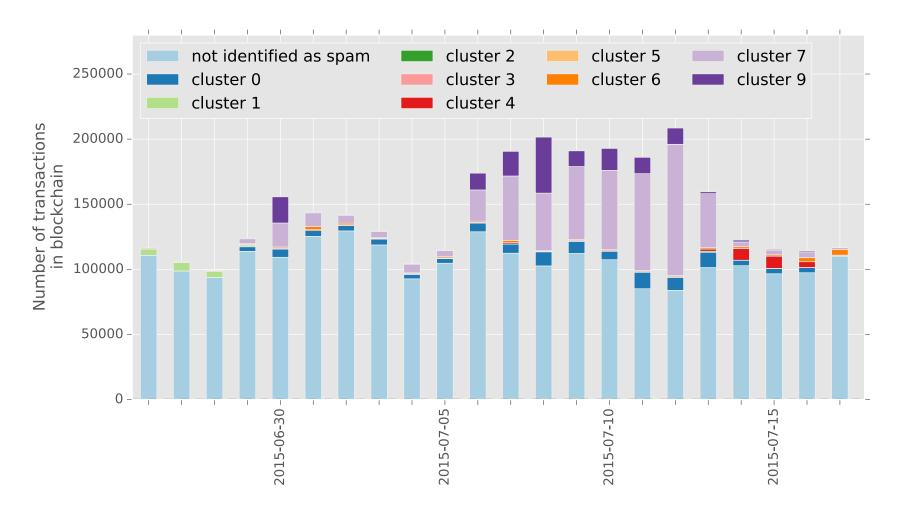
# k-means Clustering (II)

C	TXs	Ι	0	R	Р	S	F	CDD	V
0	48K	1.35	46	0.06	0.74	1.8K	0.0004	0.195	4.06
1	28	4.4K	1	4.4K	0.001	645K	0.04	0.06	0.0
<b>2</b>	896	106	1	103	0.17	16K	0.001	0.34	0.13
3	20	$1.1 \mathrm{K}$	1	$1.1 \mathrm{K}$	0.0008	162K	0.01	0.012	0.0
4	13.5K	31	1	31	0.04	4.7K	0.0002	0.02	0.006
<b>5</b>	16	1.4	13	0.15	535K	668	0.0004	25K	1K
6	9.5K	<b>20</b>	17	19	0.4	3.5K	0.0004	0.14	1.4
7	425K	1.1	<b>2</b>	0.8	1	224	0.0001	0.022	1.43
8	2	1	19	0.05	136M	787	0.0002	740K	3K
9	117K	1.2	11	0.14	72.43	561	0.0002	2.7	6.5

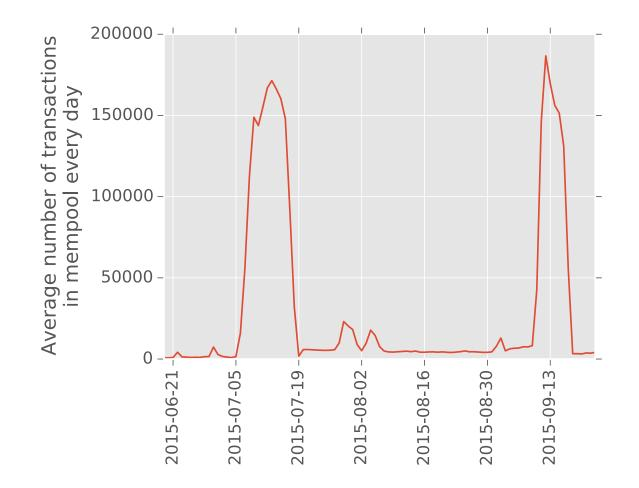
 Table 3. Cluster centroids (confirmed transactions)

### Impact on Bitcoin:

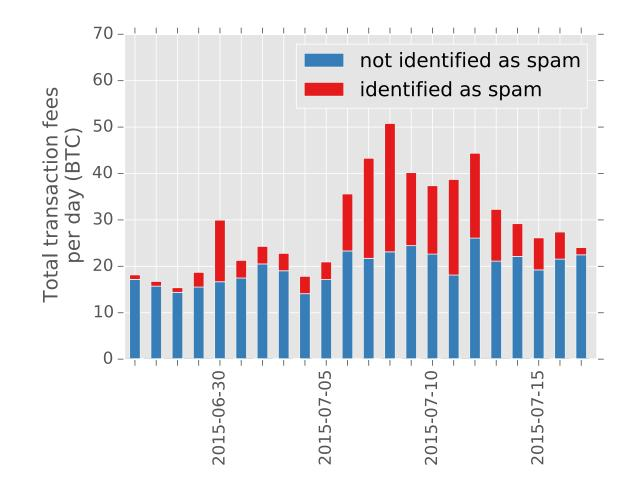
#### The number of transactions per day in the blockchain



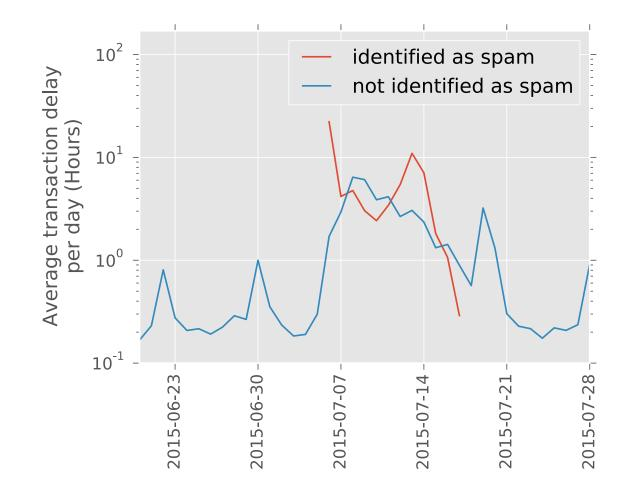
### Impact on Bitcoin (II): The average number of unconfirmed transactions



### Impact on Bitcoin (III): The total amount of transaction fees every day

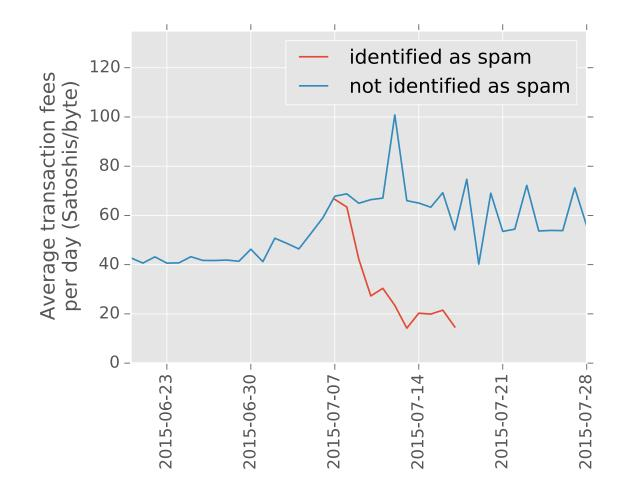


### Impact on Bitcoin (IV): Average transaction delay



## Impact on Bitcoin (V):

Average transaction fees per transaction per day (normalized)



Summary of results (10-day spam campaign)

- 385,256 (23.41%) out of 1,645,667 total Bitcoin transactions were spam
- Spam increased average fees by 51% (from 45 to 68 Satoshis/byte)
- Spam increased processing delay by 7 times (from 0.33 to 2.67 hours)
- Cost of this attack on Bitcoin: \$49K, about half being to pay higher fees

# Questions?

- If skype doesn't work, email hard questions to <u>khaled.baqer@cl.cam.ac.uk</u> (who could not get a visa processed in time)
- Further possible discussions for the barbecue: sovereign risk and other emergent problems of governance